Blauer

4

٠

Armorskin External Vest Carriers

Brown County Sheriff's Office

Pricing & Information Packet

Taylor Fletcher 6/9/2015

September 28, 2015 (Exhibit #3)



•

Vest- Polyester blend model #8370 Color: Silver Tan \$84.99 each



Short Sleeve Base Shirt- Polyester blend model #8372 Color: Silver Tan \$44.99 each



Long Sleeve Base Shirt- Polyester blend model #8371 Color: Silver Tan \$49.99 each Blauer offers many different colored products, but the only color compatible with our current uniforms is Silver Tan. This shade of tan is slightly darker that most of the khaki 5.11 type uniforms most of us are using right now. These vests do not necessarily replace our current vests or armor, but supplement them. The armor already in use can still be worn under the other uniform shirts that do not satisfactorily match, and these vests do not necessarily have to be worn with every shirt already in use. I chose to price the polyester blend versions of these items as they are cheaper and likely a more comfortable material. I did not focus as much on pricing for long sleeve shirts because the external vest is likely to be used more exclusively in conjunction with the short sleeve shirts.

Blauer also offers other accessories to complement their Armorskin line of uniforms such as internal duty belt suspenders. These are available for viewing on Blauer's website, and some may wish to purchase these items separately. I did not individually price the suspender system, as that is an accessory item that is not required and may be more affordable to individual officers to purchase out of preference. A Silver Tan colored sample vest, short sleeve shirt, and suspender system is included in the sample box I left from Blauer.



Blauer 174-1 suspension system \$44.99 each

Price Guide

I priced the cost to outfit all uniformed personnel with one basic set consisting of one vest carrier and one short sleeve shirt. This does not necessarily account for possible price variations for extra large sizes. I also included the cost to provide one long sleeve shirt per set. Pricing is divided up to differentiate between the cost to outfit patrol, warrant/administrative deputies, and courthouse deputies with a more specific focus on patrol. I realize that many of the positions may not be interested in use of this product, but I wanted to include data for all uniform deputies.

	Vest Cost	Short Sleeve Cost	Long Sleeve Cost
Patrol			
120	\$84.99	\$44.99	\$49.99
121	\$84.99	\$44.99	\$49.99
122	\$84.99	\$44.99	\$49.99
123	\$84.99	\$44.99	\$49.99
124	\$84.99	\$44.99	\$49.99
125	\$84.99	\$44.99	\$49.99
126	\$84.99	\$44.99	\$49.99
127	\$84.99	\$44.99	\$49.99
128	\$84.99	\$44.99	\$49.99
129	\$84.99	\$44.99	\$49.99
131	\$84.99	\$44.99	\$49.99
Totals	\$934.89	\$494.89	\$549.89

Basic 1 shirt & 1 vest set cost.....\$1429.78

add 1 long sleeve shirt.....\$1979.67

Basic 1 shirt & 1 vest set cost\$1,429.78

Other			
140	\$84.99	\$44.99	\$49.99
141	\$84.99	\$44.99	\$49.99
142	\$84.99	\$44.99	\$49.99
145	\$84.99	\$44.99	\$49.99
160	\$84.99	\$44.99	\$49.99
Total	\$424.95	\$224.95	\$249.95

Basic 1 shirt & 1 vest set cost.....\$649.90

add 1 long sleeve shirt.....\$899.85

Basic 1 shirt & 1 vest set cost including patrol...... \$2,079.68


Courthouse			
170	\$84.99	\$44.99	\$49.99
171	\$84.99	\$44.99	\$49.99
174	\$84.99	\$44.99	\$49.99
Total	\$254.97	\$134.97	\$149.97

Basic 1 shirt & 1 vest set cost.....\$389.94 add 1 long sleeve shirt.....\$539.91


Basic 1 shirt & 1 vest set cost including patrol & warrants/admin-division...\$2,469.62

ARNORSKIN





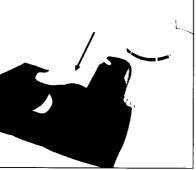
Lay ArmorSkin[™] on a flat surface and fold body armor in half with armor plate pocket on bottom.




Secure factory carrier shoulder straps using the opening in shoulder of vest skin by pulling the shoulder velco through it.

Connect front and rear of installed carrier and panels using straps to the original factory settings.






Insert folded armor carrier into mesh side opening on backside of vest skin (front and back).



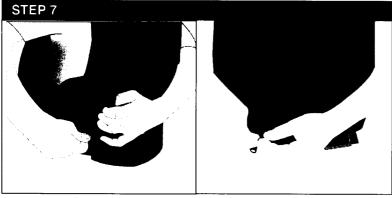
Optional Suspenders. With ArmorSkin[™] opened flat, pass the straps of the Suspension System through shoulder fastener and through ribbon on inside back. Place padded shoulders through shoulder ribbons. STEP 3



Flatten armor carrier inside of skin.

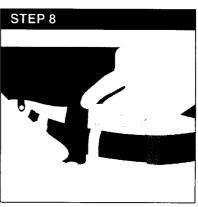


Place ArmorSkin[™] with installed carriers over head and shoulders.



With ArmorSkin[™] on, adjust side straps to the orginal factory setting for proper side overlap and zipper ArmorSkin[™] closed.

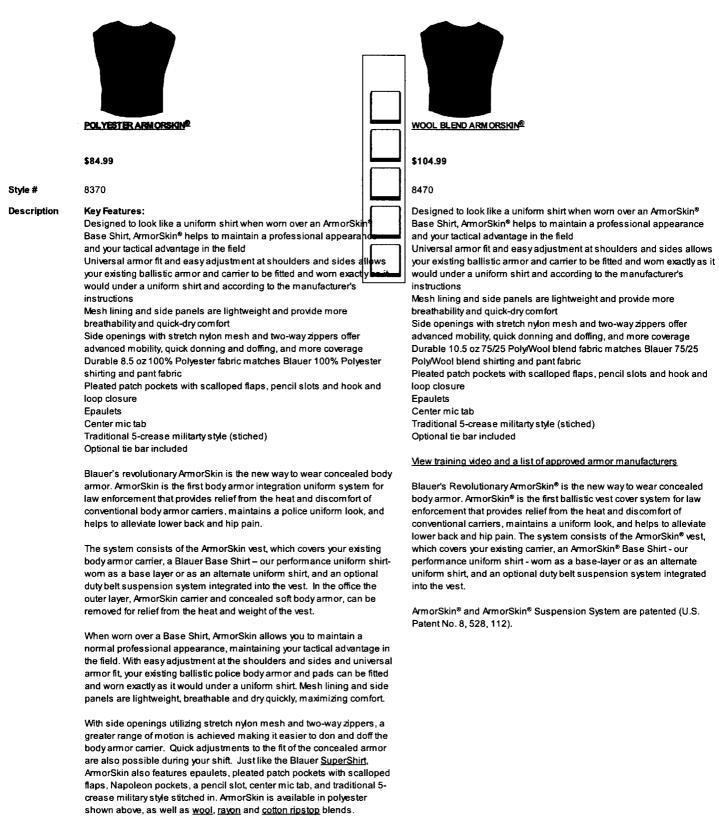
When properly inserted into the ArmorSkin[™] your vest carrier should be assembled and positioned on your body as prescribed by the body armor manufactures user instructions. You must verify proper fit prior to use.



If using the integrated Suspension System, fasten keepers to duty belt and adjust tension to distribute weight of belt evenly over shoulders.

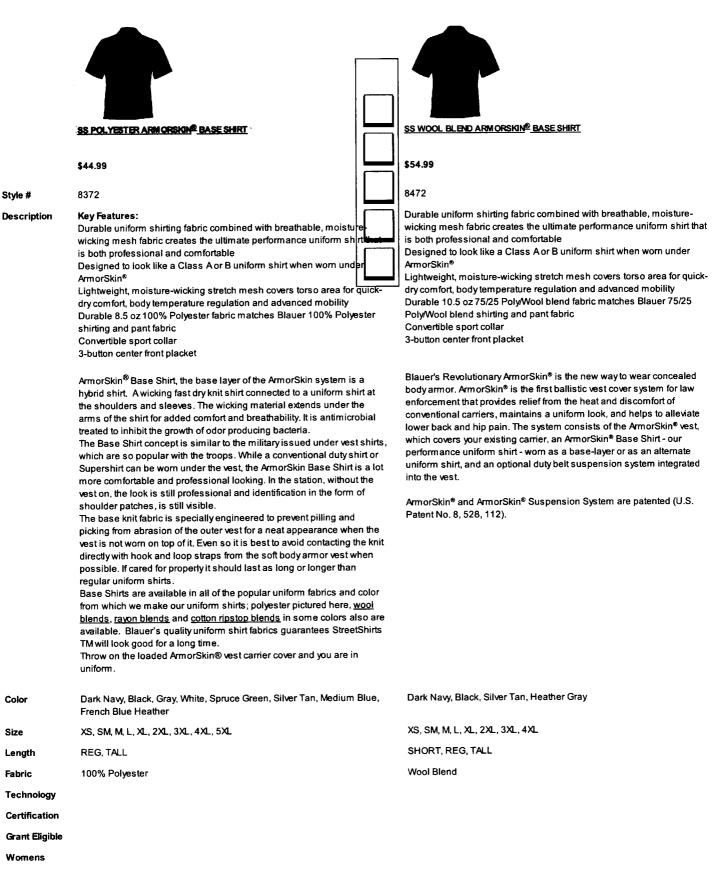
COMPARE PRODUCTS

SAVE AS PDF PRINT THIS PAGE



Until now external carriers had to be matched with the concealed soft body armor manufacturers outer carrier in order to be covered by the original manufacturers warranty. ArmorSkin uses the concealed armor carrier and all 4 (or 6) hook and loop connector straps and fits virtually every brand of armor made. There is no effect on performance of the ballistics or the fit of the soft body armor since it is worn as if it were concealed under a uniform shirt.

COMPARE PRODUCTS



View the Product Page to see purchase options.

View the Product Page to see purchase options.

1/2

MOBILE VERSICIA